
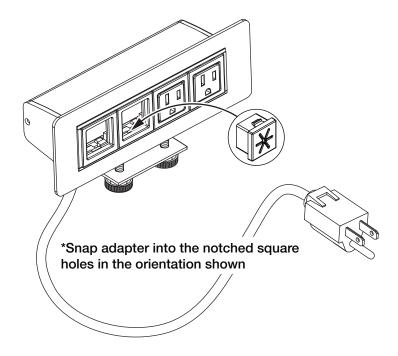
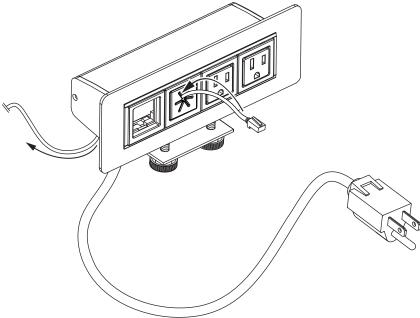
## BYRNE

## INSTALLATION INSTRUCTIONS FOR RETROFIT BELAY







NOTE: Edge Mount Axil product shown. Retrofit Belay is recommended for install in Axil, Assemble, and Ellora Line Products with an open data window.